ASSESSMENT OF ANTI SPYWARE TOOLS FOR SIGNATURE AND BEHAVIOR BASE TECHNIQUES

Nabeel Alam Khattak¹, Dave Chadwick², Riaz Ahmed Bhatti¹, Shafqat Ali Shad¹, Faisal Shafique Butt¹, Ehsan Ullah Munir¹

Department of Computer Science, COMSATS Institute of Information Technology, Wah Cantt, Pakistan¹. School of Computing and Mathematical Sciences, University of Greenwich, London, UK² <u>nabeelalamkhattak@hotmail.com, D.R.Chadwick@gre.ac.uk, riazahmad_200@yahoo.com, shafqat@ciitwah.edu.pk,</u> faisalshafique@yahoo.com, ehsanmunir@gmail.com

ABSTRACT: In the modern computational world spyware became evident whether its personal computers or business units. Intention of this research paper is to do critical analysis of spy-wares and techniques used by anti spy-wares. From this paper a user can easily understand what is spyware and how it effect the user system. From this paper the user will also identify "how it works?". This paper will also show the user how to compare the best tool and where to find the anti spyware?

INTRODUCTION

A spy-ware is a software through which the people steal personal information of the user without his knowledge [15]. Some Internet technologies and delivery methods to the third person are known collectively as spyware. Many of spywares are legal, free and can inflict havoc on the best-laid technology programs and plans. It is hard to define what is spyware, what does it do, and how can user prevent it from affecting his educational and organization's operations? In general term spyware describes a collection of technologies that help external parties in "gathering information about a person or organization without their knowledge and concern." Further more to the minor annoyances spyware generates, redirected pages, redirected searches, and popup ads. The infection of spyware can have more spiteful effects which includes the gathering of personal information from unwitting users his e-mail addresses, credit card numbers, and even passwords. There are some spywares that has the ability to read the files on the user's hard drive and track the strokes which user makes on his keyboard. This type of spyware can even track the use of other applications, like chat rooms. Finally, the infection of spyware can lead to slow Internet connections[3,8].

Many big media companies that offer them to place banner adds in their product in exchange for portion of the revenue from banner sales. Through this way you do not pay for the software, the software developer or web developer they are only paid for it. If the user find the banner infuriating then there is usually an option to remove them by paying them a regular licensing fee[14]. It is generally a software that internet user download often without knowing. This software collect data and then transmit the user data to help marketer advertise to them more effectively. The issue of privacy become more important, when more people are getting connected to the internet. Today there are some techniques that were originally created to provide sensible functionality which are being misused to monitor the activity of the user. The example of such techniques are web browsers, cookies, HTTP refers and HTML source tag.[15,16]

Background

Spy ware has long history. Many people worked on spyware. They first define and then derived its form and classes. They thought that spyware only steal the information but after some practical work they came to know that it transfer the information to the third party. Spy-ware was compare with has been described as the irritation of the internet and said to be a big threat to the internet users(Ward & Roselli, Sipior). The merchant of spy-ware defend their application by claiming that they provide a valuable service for consumers and by providing the advertising software which is paid and premium content (Zengo,2006) in exchange for view targeted advertising. But problem is that the business model for software distribution often encourages wrong or illegal activity[5,7,].

Now a days deferent kinds of spyware and one hundred of such programs exist .These programs are due to rapid development in technology. As compare to old period spyware is relatively new phenomenon of the computer. However there is no exact definition of the term "spyware" which is typically used to refer to a category of software that from a user's perspective and stealthily gathers information about a use of computer and relays that information send back to a third party[1,16].

Spy-ware is different from other types of mal-ware such as virus and worms. The aim of spy-ware is not to cause the damage to other system generally and also not to spread to other system. Instead it steals the personal information such as keystroke, browsing pattern and it also monitor the behavior of the user. First it gets the information and sent it back to the distributor of spvware. A large number of anti-spyware products in the market online. The aim of these product to identify and then remove spy-ware from the system of the users [9,13,18]. Spy-ware programs are dangerous, and can harm "the privacy & security" of user. Credit card, debit card, bank details, pin no etc are comes in privacy issues while in security terms of spywares, for examples Trojan horses, mal-wares, cookies, browsing hijacking, key-loggers, web bugs etc. To overcome these threats, there are some antispyware tools such as Spy-doctor, Spybot and McAfee .

These tools are using some techniques to detect spywares. Such techniques are behavior based and signature based[11]. **METHODOLOGY**

In this report by using comparison methodology to find the best tool in terms of their test results, features available and cost analysis. For this methodology, focusing on three products of anti-spyware these are based on above mention techniques. These three tools are spyware Doctor, 'Spy-bot Search and Destroy' and McAfee.

Test Comparison Methodology:

In the test comparison methodology, a test environment was set up on a computer system to show the overall performance of these antispyware tools. The test environment consisted of

By design this methodology for the cost assessment of different Anti-Spyware tools on the basis of their using techniques to detect the spywares on the system. For this purpose, by making set a test environment on computer system with following specification:

Computer Name: Home

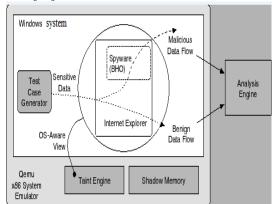
User Name: NABEEL

Operating System: Microsoft Windows

The above mention system is stand alone PC connected with wireless network at home, and it is being used for all tests of anti-spyware tools. The reason for defining this methodology is to find the best tool which generate best results on different systems and secure them from the current threats of spywares, malwares, adware and different malicious codes.

Behavioral Based Anti-Spyware:

Many security sellers in the answer make addition of activity jamming to their anti spy-ware solution in the reaction to the restrain of signature-base technology. A activity jamming technology has not the ability to familiar with a threat given by its code, rather by its action. This is very much important application level supervision. It is difficult to make a difference between non constructive and constructive behavior in the limit though supremacy behavior-base spyware exposure. It is too much difficult and tough for IT Administrators to make standard behavior-base security policies and procedure which precisely identify spy-ware throughout the organization. This is the reason that security policies and procedures are made with behavior base solutions and this tend to be very relax or some time restrict[12].



For analyzation of BHO(browser helper object) it is first installed on the guest OS(operating system). Then launch the internet explorer and loading the BHO component on the startup. Also started the test generator. The test generator's task is to imitate a surfing user by replaying a previously recorded browsing session. When the sensitive data such as a URL(Uniform Resource Locator) that test generator navigates to enters the internet explorer process then it is marked as tainted. From tainted point engine tracks how the information is processed by the browser and BHO. To be able to distinguish between actions taken by the internet explorer and those by the BHO, the tainted engine differentiates between code that is executed by the Internet Explorer and code run on behalf of the BHO. The taint engine also monitors when (and where) tainted data exits the address space of the browser. When the Internet Explorer writes out tainted data because of regular browser activity, the flow is recorded as benign. When tainted information leaks because of activity on behalf of the BHO, the information flow is recorded as malicious. In this case, the analysis engine classifies the BHO as spyware.[18]

"Behavioral based anti-spyware technique an abstract characterization of the behavior of most of the spyware programs that rely on the Internet explorer Browser Helper Object (BHO) and toolbar interfaces to monitor the user's browsing behavior." For test comparison first choose behavioral based technique Anti-Spyware tool called "Spyware doctor".

Doctor" that published by PC Tools.

Full version information:

Version: 6.0.1.44

File size: 23,877KB

Release Date: 9 June, 2009.

Operating System: Window Vista SP1& windows XP

Protection against: spyware, Adware, Spyware Trojans, keyloggers, Identity Theft, Hijackers, Tracking Threats, Rouge Anti-Spywares, Unwanted Software, Phishing, Pop-ups and bad websites.

After successful installation and doing updates following screen shows for Spyware doctor[10].



Figure 1.0: Main Interface of Spyware Doctor

Figure 1.0 illustrate Spyware Doctor main interface that includes Features on left side that will describe in detail in features comparison section. Body section includes some actions and System Status Information that change on the basis of test results, database version, installed signatures and the user subscription. Spyware Doctor give three types of option to scan the system,

but its Intelli-scan option is used for scanning because it uses behavior based technique and blocks both known and unknown spyware threats before they are installed and give real time protection against malicious behavior involving spyware, track cookies, malicious active X objects, browser hijacker, key-loggers, Trojans and more as

shown on below figure 1.1.

	System Scan	
Status	Select the type of	scan to run on your computer
Start Scan		
IntelliGuard	💱 💿 Intell-Scan	You have selected Intelli-Scan. Spyware Doctor will scan running applications, startup files and other locations where infections are usually found. If will now check
Tools	A O Custom Scan	Running Processes Startue Locations
Settings	Scan Now	Prowser Cookies
seconds		Browser Settings The Windows Hosts File
Renew	1	Vindows Registry
	3	ActiveX Objects
		Layered Service Providers (LSPs)
		This will ensure that most threats are detected and removed from your
		computer. However, it is recommended that you run a Full Scan at least once a week.

After this Intelli Scanning on system was performed to find different spyware. It is shown in figure 1.2.

	Intelli-Scan in progress			
Status	Scanning with the tool:			0
Start Scan	Registry Scanner, 52% done Scanning entry:	_		2
stelliGuard	HKEY_USERSIS-1-5-18SOFTWAREVCLASSESITe	oBand.XBTP05231.1\		
Settings	Total Progress: 32%		tens	processed: 115,378
Register				
	Threat Name	Infections	Risk Level	
	😤 Adware Advertising	11	Low	
	n Application. TrackingCoskies	35	Low	
t∾ls				

Finally the results showed two threads and forty six infections on the system,, this test result can be seen from the figure 1.3 as below



Signature Based Anti-Spyware:

"Identify known spyware instance by comparing the binary image of these programs with a number of uniquely characterizing signature called signature based technique."

For second test, signature based technique Anti-Spyware tool called "Spybot- Search and Destroy" was used that is published by Safer Networking Limited copyright 2000-2008.

Full version information:

Version: 1.6.2.46

File size: 15,600KB

Operating System: Microsoft Window, Linux/Unix,

Protection against: Adware, BHO (Browser Help Object), Browser Hijacker, Dialer, Key-loggers, Malware, Spyware, Worms and PUPS (Possibly Unpopular Trojans, Software)[9].

After successful installation on the home system and performing updates shown following figure.



Figure 2.0: Spybot-Search & Destroy Home Window

Figure 2.0 illustrate Spy-bot-Destroy & Search main interface that includes features of the product on left side that will describe in detail in features comparison section. Body section includes three basic action of spy-bot that is Check for Problems (Used for system scanning and destroy threats), Recovery and Search for updates.

Start Scanning:

By pressing check for problem button, spy-bot start doing scanning of whole computer system by using signature technique, in which every file has been matched with the updated database of spywares codes.

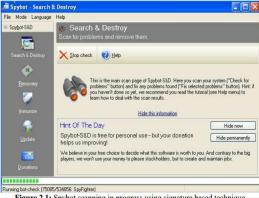


Figure 2.1: Spybot scanning in progress using signature based technique

SCAN RESULTS:

After completing the scanning process spy-bot identified fourteen problems that is actually less then behavioral based technique.

Image 2.2 shows the results and problems that are identified.



Anti-Spyware based on both above Techniques:

For third test, another Anti-spyware and Anti-Virus tool called "McAfee-Security Centre" was use. It uses signature based and behavioral based approaches. Reason of using McAfee for third test is same to check the results of the test that how strongly it attacks on the spywares and viruses. Full version information that I used for my test is:

Version: 2.0.148.0

File size: 821KB

Operating System: Microsoft Windows

Protection against: Virus, Malwares, Adware, BHO (Browser Help Object), Browser Hijacker, Dialer, Keyloggers, Spyware, Trojans, Worms and PUPS (Possibly Unpopular Software)[11].

After successful installation on the home system and performing updates shown following figure.



Figure 3.0: McAfee security center Home Window

On the left hand side Tools and Features shown for McAfee Security Center and main body indicated Protection status on the basis of Computer and files scan protection, Internet and network protection, E-mail & IM protection and Personal control enabling.

Start Scanning:

By pressing scan button, McAfee give two options for scanning Full computer Scan and Quick Scan. After selecting full System Scanning it start crunching whole system and process shown in figure 3.1.

cAfee" SecurityCer	nter				0
() Update	Full Scan				
Scan	Scanning Your PC For viruses and other security	ity threats.			
Common Tasks	Items Scanned: Items Detected: Items Fixed:	8810 0 0			
> Home > View Recent Events > Manage Network	Items Quarantined: Scanning: Complete:		les\Acer AKe	rnel'(DMP)(CLDemux	er.ax
> Maintain Computer > Lodidown Pirewall	📋 Turn off my PC if no th	reats are found during i	he scan		
	-	(Skip	Pause	Cancel
Components Installed McAfee VirusScan McAfee Personal Frewal More					
(4) Advanced Menu				() Run	ican in Background

Figure 3.1: McAfee Full scanning Process

SCAN RESULTS:

After completing the scanning process McAfee generate following results on the basis of both signature and behavior technique.

Computer & Files	Date/Time 🔻	Scan Type	Start Time	End Time		
Buffer Overflow Log ScriptStopper Log SystemGuards Log Detection Log Scan Information Restored Items	03/06/2009 22:15:29	Full Scan	03/06/2009 00:53:05	03/06/2009 03:30:30		
E-mail & IM	Details					
 Internet & Network Parental Controls 	Scan completed.					
g rachtai controis	Start date: 03/06/2009 00:53:05					
	End date: 03/06/2009 03:30:30					
	Total files scanned: 128781					
	Total files detected: 80					
	Total files guarantined : 40					
	Cookies scanned: 81					
	Tracking cookies detected: 39					
	Registry entries scanned: 100983					
	Registry entries detected: 18					
	Processes scanned: 95					
	Processes detected: 10					
	Engine version: 5301.4018					
	DAT version: 5634.000	0				

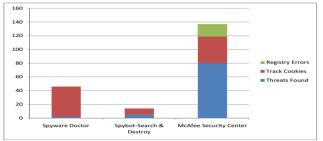
Figure 3.2:McAfee Scan Result

Test Results Comparison:

Table 1.1: Test Result Comparison

Anti-Spyware Tool	Technique Used	Scan Option	Total file Scanned	Threats Found	Track Cookies	Registry Errors
Spyware Docto	r Behavior Based	Intelli Scan	19,996	2	42	0
Spybot-Search &	k Signature Based	Full Scan	17,500	5	9	0
Destroy	-					
McAfee Securit	y Both	Full Scan	12871	80	39	18
Center						

From Table 1.0 shows comparison result. Spy-Doctor while scanning use behavior base technique . It scanned 19,996 files and 2 threats, 42 Cookies, and no registry errors found. The spy-bot search & destroy used signature base technique and found 5 threats, 9 cookies, and no registry errors, after scanning of 17,500 file. McAfee used both signature and behavior base technique, through this technique after scan of 12,871 files it found 80 threats,39 cookies and 18 registry errors.



Graph 1.0: Test Result Comparison

The graph 1.0 shows the comparison of test result . In this graph it shows that McAfee Security Center is the best with the Spy-ware Doctor and Spy-Bot Search & Destroy. **Features Comparison Table:**

McAfee	Spy-Doctor	Spy-bot
Protection	Malicious attack	Included Anti-
from Virus and	controlled plus	spyware, Anti-
Malicious	Active-X blocker	virus, Anti-
Attacks.	and Trojan	adware.
	Detector.	
	Intelli-Guard for	Unique feature:
Firewall	Malware	Removal of
Protection	protection and	Dialers
	key logger	
	removal	
Anti-spyware	Intelli-Scan	Removal of key
and Anti-Virus	feature enables	loggers and
included	to kill threat in 3	Trojans
	minutes	
	Detect and	Removal of
Anti-phishing	remove Root-kit	tracking cookies
included	threats and	
	Removal of	
	Complex threats	
In-depth		Backup of
coding		Removal
analyses		Programs

Table 1.2: Feature Comparison

From Table 1.2_shows feature comparison. From this comparison user can easily understand which is better and which is not. As per my I got result from this table is McAfee having best features rather then Spy-Doctor and Spy-Bot.

Cost Benefit Analysis:

Cost benefit analysis defined as weighting total cost expected against the total benefits expected of one or more options available for the best and profitable option. In term of anti-spyware tools and using techniques, cost benefit analysis is defined as "Choosing the best product by the benefits and security it provide against the expected cost". For doing this three type of end users were considered,

- 1. Home user
- 2. Small Business Users
- 3. Corporate Level users

For the end users it always depends what are the benefits and in which cost it will be? It either be not important, Important or very Important as mention in below table:

Table 1.3: Cost Benefit Analysis

End Users	Security and Protection	Price /Cost
Home Users	Not important	Important
Small Business Users	Important	Important
Corporate Level Users	Very Important	Important

For the cost benefit analysis for three different anti-spyware tools based on two techniques. following table shows the best product choose by the end user.

		v	
Anti-Spyware Tool	Total Features Offered	Test Results	Cost
Spyware Doctor	5	46	£29.95(1 Year Sub)
Spybot	4	14	Free Subscription
McAfee Security	5	137	£38.99(1 Year Sub)
Center			

Cost of the product also different from single pc to multi computers and it also depends on which level of protection need by the end user.

RECOMMENDATIONS

On the basis of test results, feature and cost analysis following recommendations are made.

For Home or Basic User:

It is recommended that home users used Spy-bot for to protect their system from different type of spyware attacks. Because it is free of cost in subscription and based on signature based technique which is automatically updating itself when connect. And provide security and protection with no cost.

For Small Business Users:

For small or medium level users it is recommended that they will use Spyware Doctor for the protection of their assets from different spyware attacks. Reason behind is that Good behavior based protection with advance Intelli scan system and other good feature of embedded virus protection as well. It generates log files for individual users and also provides root kit for high threats. Cost is not much high as compared to the security and protection it provided, so it affordable for small business users.

For Corporate Level Users:

At corporate level, security is very matter for the effective operations of their business so they must consider high protection against the cost.

For the corporate level users it is recommended that they used McAfee Security Center for the better protection in very relevant price. Other Features like firewall protection and virus scan also give more security and satisfaction to the users.

REFERENCES

- 1) Boldt, M. (2007). Privacy-invasive software. Karlskrona: Blekinge Institute of Technology.
- 2) Cordees, C. (2005). Monsters in the closet: Spyware awareness and prevention (2nd ed., pp. 23-56). Educause Quarterly.
- 3) Cordess, C. (2004). Monsters in the closet: Measures for Spyware awareness and prevention (2nd ed.).
- 4) Eisenhauer, M. (2005). 6th annual institute on privacy law. New York, NY: Practising Law Institute.
- Good, N., Dhamija, R., Grossklags, J., Thaw, D., Aronowitz, S., Mulligan, D., & Konstan, J. (2005). Stopping spyware at the gate: a user study of privacy, notice and spyware, 43--52.
- 6) Gutzman, C., Sweep, S., & Tambo, A. (2003). Differences and similarities of spyware and adware. University Of Minnesota Morris.
- 7) Hu, Q., & Dinev, T. (2005). Is spyware an internet nuisance or public menace?. Communications Of The ACM, 48(8), 61--66.
- Kirda, E., Kruegel, C., Banks, G., Vigna, G., & Kemmerer, R. (2006). Behavior-based Spyware Detection., 6.
- 9) Majoras, D. (2006). Remarks of ... on "finding the solutions to fight spyware. Washington, DC: U.S. FTC.

- 10) Mcafee. Operating Systems, Supports Windows XP SP2/SP3, Vista SP1/SP2, Windows 7 and Windows 8, System Requirement: Internet connection, 256MB RAM or higher, Minimum 20 MB of free disk space, Browsers: Microsoft Internet Explorer 7.0 or later: Mozilla Firefox version 3.6 or later. (2014).
- 11) (2014). Retrieved 22 October 2014, from Spybot -Search & Destroy - CNET Download.com http://download.cnet.com/Spybot-Search-Destroy/3000-8022 4-10122137.html#ixzz2U5N7nrBu
- 12) Moshchuk, A., Bragin, T., Gribble, S., & Levy, H. (2006). A Crawler-based Study of Spyware in the Web.
- 13) Raitt, D. (2007). World Wide Web applications in South Africa. [Bradford, England]: Emerald.
- 14) Saroiu, S., Gribble, S., & Levy, H. (2004). Measurement and Analysis of Spyware in a University Environment., 141--153.
- 15) Spyware Doctor, License type: Shareware (Version Spyware Doctor 6.1.0.2898). (2014).
- 16) Wang, Y., Roussev, R., Verbowski, C., Johnson, A., Wu, M., Huang, Y., & Kuo, S. (2004). Gatekeeper: Monitoring Auto-Start Extensibility Points (ASEPs) for Spyware Management., 4, 33--46.
- 17) Weinshall, D. (2006). Cognitive authentication schemes safe against spyware, **6**, 40-96